


### **CHRISTMAS CRAFT PACK**



#### **Christmas Craft Pack**

### Have some festive fun and help raise funds for the Church of Scotland HIV Programme.

These crafts are an opportunity for you to reuse and recycle what you already have in your cupboards, making them both budget and eco-friendly. Perfect for Sunday Schools, Guilds or why not host a Christmas Craft party?

While this resource is free and we hope you have fun using it, it is designed to raise awareness about the projects that the Church of Scotland HIV Programme supports. While using this pack we would encourage you to use this opportunity to collect donations for the ongoing work of the Church of Scotland HIV Programme.

#### Craft ideas included in this pack:

- Christmas wreath
- Festive gingerbread cookies
- Handcrafted decorations
- Home-made hot chocolate gift kits

#### Things included in this pack:

- Craft instructions with templates
- Poster and invitation to your craft event
- Promo sign for photos
- Info tag to go with crafts
- Details on how to donate with a sign to put by a donation bucket
- Links for further information about the Church of Scotland HIV Programme and World AIDS Day

World AIDS Day takes place on 1 December each year. It's an opportunity for people worldwide to unite in the fight against HIV, to show support for people living with HIV, and to commemorate those who have died from an AIDS-related illness<sup>1</sup>.



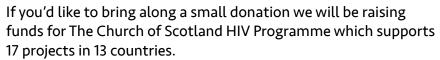
<sup>&</sup>lt;sup>1</sup>https://www.worldaidsday.org/about/

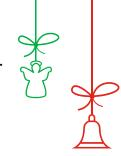
#### **Preparation**

- Think about a suitable event. Would your Sunday school like to use it? Are you part of a community group that would like to have a festive craft session? Is there a time when you could host a craft evening for your friends? Why not use this opportunity to invite friends who aren't usually involved in church?
- Use the poster and invitation to advertise your craft event.
- As much as possible we want these crafts to be eco and budget friendly which means they're a great opportunity to reuse and recycle items that you already have. This means forward planning might be helpful. In the run up to doing these crafts you might want to start collecting/saving:
- Old materials
- Jam jars
- Bits of string, twine or ribbon
- Little trinkets you could use for decorating your crafts
- Wire coat hangers (why not ask your local dry cleaners if they have spare ones)
- Pine cones
- Print off and cut out the templates, little tags, promo sign and the donation card. If you're having trouble printing, please get in touch and we can post you a copy.
- Contact us for red ribbons to use in your crafts and ask us for Gift Aid envelopes. Email wmoutreach@churchofscotland.org.uk

#### **Christmas Craft Party**

Come along and join us for some crafty festive fun.







۷	١/	h	_	n	
v	v	11	C	11	٠

Where:

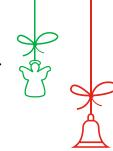
RSVP:

Please bring along any ......that you have in the house. This is an opportunity to recycle and reuse.

#### **Christmas Craft Party**

Come along and join us for some crafty festive fun.

If you'd like to bring along a small donation we will be raising funds for The Church of Scotland HIV Programme which supports 17 projects in 13 countries.





When:

Where:

RSVP:

Please bring along any that you have in the house. This is an opportunity to recycle and reuse.

#### **Christmas Craft Party**

Come along and join us for some crafty festive fun.

If you'd like to bring along a small donation we will be raising funds for The Church of Scotland HIV Programme which supports 17 projects in 13 countries.







When:


Where:

RSVP:

Please bring along any ......that you have in the house. This is an opportunity to recycle and reuse.



### **CHRISTMAS CRAFT PARTY**



#### **Crafts**

#### Christmas Wreath


#### What you will need:

- An old wire coat hanger from your wardrobe
- Greenery, pine cones go foraging around your local area and see what you can find
- Contact us and we will send you some red HIV ribbons to include as decorations
- Extra decorations have a look round the house for little trinkets you could use
- Floral wire (available from florists for pence) or twine, or garden wire.





- Bend hanger into circle either leave the loop for easy hanging, or cut this off
- 2. Position the greenery around the wire and secure with florist wire/twine
- **3.** Add decorations such as HIV ribbons, baubles, pine cones etc and secure with glue.
- 4. Hang up and admire!



#### Festive Gingerbread Cookies

(we would encourage you to use Fairtrade ingredients where possible)

#### What you will need:

- 350g plain flour
- 100g butter
- 5 1/2 teaspoons ground ginger
- 11/2 teaspoons ground cinnamon
- 1 teaspoon bicarbonate soda
- 175g light brown soft sugar
- 4 tablespoons golden syrup
- 1 medium egg





- 1. Put the flour, butter, ginger, cinnamon and bicarbonate of soda in a mixing bowl. Mix it all together with fingertips until crumbly.
- 2. Add the sugar, syrup and egg and mix until it forms a firm mix. Ideally, chill the dough in the fridge for half an hour.
- **3.** Using a rolling pin, roll out the cookie dough on floured surface to about 1/2cm thick. Use Christmas cutters to cut out shapes.
- **4.** Place the cookie shapes on a greased baking tray.
- **5.** Bake in a preheated oven at 180C until golden, about 12 minutes. Check after 10 minutes.
- **6.** Leave to cool on baking tray for a few minutes, then place on wire rack
- 7. When completely cool, decorate the cookies as you like.
  How about doing red ribbon icing for the HIV Programme?
- 8. Enjoy!



#### Handcrafted decorations

#### What you will need:

- Material do you have any in the house, old clothes, pillowcases, felt from a previous project?
- Wadding either leftover material, or cotton wool balls
- Sewing thread and needle or strong glue
- String, thread or twine.



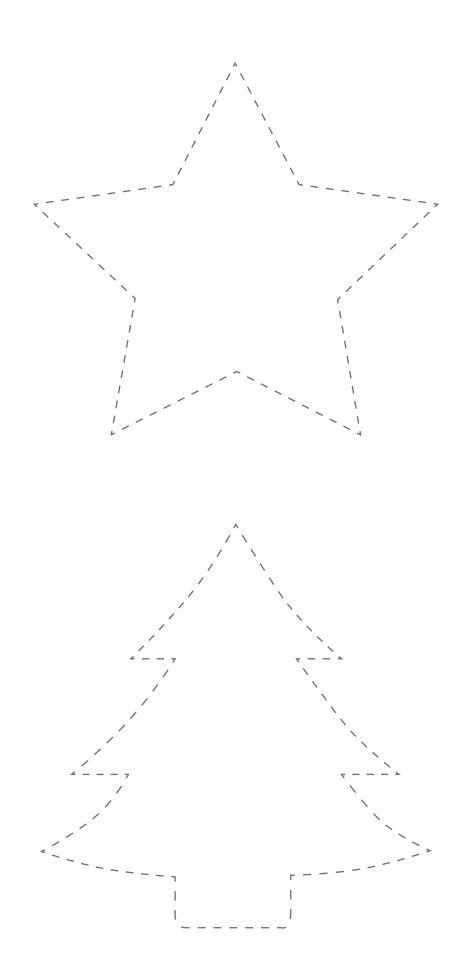






- 1. Cut out the templates
- 2. Attach them to the material you're using
- **3.** Cut out the shapes twice in fabric
- **4.** Sew or glue the edges leaving a small gap
- 5. Stuff with extra material or wadding
- **6.** Add thread or twine in a loop and sew/glue the gap





#### Homemade Hot Chocolate Gift kits

#### What you will need:


(we would encourage you to use Fairtrade ingredients where possible)

- · Empty jars
- 4 squares plain chocolate (per small jar)
- 2 tbsp demerara sugar (per small jar)
- 3 tbsp cocoa powder (per small jar)
- Mini marshmallows
- Ribbons
- Fabric
- Instructions





- **1.** Sterilise jars with boiling water and dry completely
- **2.** Layer the jars Grate plain chocolate and spoon into the jar.
- **3.** Layer with demerara sugar, then cocoa (if your jars are bigger, scale up the amounts)
- **4.** Top with the mini marshmallows and close the lid.
- **5.** Cut out a large circle of fabric, and close with the decorative ribbons/string
- **6.** Add tag stating the instructions (see next page)





#### **Homemade Hot Chocolate:**

Pour into a heavy-based pan with 600ml milk and bring to the boil, stirring continually. Pour into two mugs and enjoy!



#### **Homemade Hot Chocolate:**

Pour into a heavy-based pan with 600ml milk and bring to the boil, stirring continually. Pour into two mugs and enjoy!



#### **Homemade Hot Chocolate:**

Pour into a heavy-based pan with 600ml milk and bring to the boil, stirring continually. Pour into two mugs and enjoy!



#### **Homemade Hot Chocolate:**

Pour into a heavy-based pan with 600ml milk and bring to the boil, stirring continually. Pour into two mugs and enjoy!



#### **Homemade Hot Chocolate:**

Pour into a heavy-based pan with 600ml milk and bring to the boil, stirring continually. Pour into two mugs and enjoy!



#### **Homemade Hot Chocolate:**

Pour into a heavy-based pan with 600ml milk and bring to the boil, stirring continually. Pour into two mugs and enjoy!



#### **Homemade Hot Chocolate:**

Pour into a heavy-based pan with 600ml milk and bring to the boil, stirring continually. Pour into two mugs and enjoy!



#### **Homemade Hot Chocolate:**

Pour into a heavy-based pan with 600ml milk and bring to the boil, stirring continually. Pour into two mugs and enjoy!



#### Homemade Hot Chocolate:

Pour into a heavy-based pan with 600ml milk and bring to the boil, stirring continually. Pour into two mugs and enjoy! Print this off and if you're taking pictures, include it. Send photos—ensuring you have everyone's consent for publication—to **wmoutreach@churchofscotland.org.uk** and share what you're been up to. Or why not share on social media?



Print these tags and attach them to the crafts to share about the Church of Scotland HIV Programme.

# Merry Christmas

supports 17 projects in 13 countries. This craft was The Church of Scotland HIV Programme currently Programme. Thank-you for your support. made to raise awareness about and money for the



## Positive Help, Edinburgh

This is a small Edinburgh-based charity, offering practical help to people infected and affected by this year. of volunteers. They're celebrating their 30th birthday programme, and will include recruitment and training HIV. Our grant supports their volunteer transport





# Merry Christmas

made to raise awareness about and money for the supports 17 projects in 13 countries. This craft was Programme. Thank-you for your support. The Church of Scotland HIV Programme currently



## Parish OVC and Guardians Programme, Kenya Presbyterian Church of East Africa (PCEA) - Silanga

scheme. They also hope to open a Voluntary empowerment, and operates a small micro-credit Counselling and Testing Centre, and train 150 HIV This project runs education sessions on economic peer educators.





supports 17 projects in 13 countries. This craft was The Church of Scotland HIV Programme currently

Merry Christmas

made to raise awareness about and money for the

# Merry Christmas

supports 17 projects in 13 countries. This craft was made to raise awareness about and money for the The Church of Scotland HIV Programme currently



### Church in Egypt, Synod of the Nile, Council of Services The High Council of the Presbyterian Evangelical Programme. Thank-you for your support

blood transmitted diseases and to educate and change negative attitudes and stigma against Hepatitis C, HIV This project reaches out to the community through the local church and Christian NGOs, to raise awareness of and Development, Egypt

number of chronically malnourished children clients' diets with necessary protein and reduce the Mission. With the funding, they are able to supplement More than 1500 people are accessing ART from the AIDS Relief, Zambia

United Church of Zambia, Mwandi Missior

Programme. Thank-you for your support.



# **Merry Christmas**

supports 17 projects in 13 countries. This craft was The Church of Scotland HIV Programme currently Programme. Thank-you for your support. made to raise awareness about and money for the

## Church of Christ in Thailand - Sangklaburi Pakh 16 Community Project, Thailand

to vulnerable migrant border communities. support to people infected and affected by HIV; it also provides education about HIV, particularly physical, economic, medical and psycho-social The aim of this project is to provide emotional



supports 17 projects in 13 countries. This craft was The Church of Scotland HIV Programme currently

**Merry Christmas** 

### United Church of Jamaica and the Cayman Islands Intervention & Response by Religious Groups (UCJCI), Policy Framework for a Strategic HIV Programme. Thank-you for your support.

by positive values, healthy living and affirming respect and response to the issues of HIV and AIDS, underpinned knowledge, skills and awareness of the critical attitude This Project will train members of the church with the





**AMITY Foundation, China** 

Programme. Thank-you for your support

self-confidence and health, and reduce stigma This project involves setting up micro-funding to help families in the Longchuan Province build up The Church of Scotland HIV Programme currently

Merry Christmas!

supports 17 projects in 13 countries. This craft was

made to raise awareness about and money for the

# Merry Christmas!

supports 17 projects in 13 countries. This craft was Programme. Thank-you for your support. The Church of Scotland HIV Programme currently made to raise awareness about and money for the



## Project, Edinburgh Waverley Care, HIV Volunteer Peer Mentoring

their experiences address social isolation, building resilient communities positive experiences for those living with HIV. They also and provide a safe space where participants can share trained to give one to one support, through providing The programme delivers peer led mentors who are





#### **Donations**

During your event we encourage you to have a donation box to help raise fund for the Church of Scotland HIV Programme. Print the 'Donations welcome' tent card, fold and put it by a box or bucket for collections.

Please use the remittance form to send a donation.



HIV Programme
Christmas Crafts 2019
Donation Remittance Form
Scottish Charity Number:SC011353

Please send your donation and this form to:

The Church of Scotland HIV Programme, 121 George Street, Edinburgh EH2 4YN,

with cheques being made payable to the Church of Scotland HIV Programme or paid directly by BACS transfer to:

'Church of Scotland No. 1 Account' Sort Code: 83-06-08 Account Number: 00134859 With reference 'HIV Christmas Crafts 2019'.

We will be able to reclaim Gift Aid on donations; so please enclose with your remittance, any Gift Aid declarations (which must have details of the person's name, their signature, address, postcode, and

the amount donated).

Church name:				
Presbytery:				
Date on which your craft event was				
Amount raised:	Paid by cheque	]	Paid by BACS	
No. of Gift Aid envelopes returned		Total of Gift	Aid donations	
Person to whom receipt/acknowled				
Name:				
E-mail:				
Address:				
Post code: Tel:				
I am happy for the Church of Sprovided solely for the purpose of the information will be confidentially shappy solutions.	he administration of	Christmas Craf	ts 2019 and that	

THANK YOU